

JULY/AUG/SEPT

OCT/NOV/DEC

JAN/FEB/MAR

APR/MAY/JUNE

0

0

1

0

0

MONTHLY MEMBERSHIP PROGRESS REPORT

District 1 D

Results as of: 09/30/2017

0


0

0

0

0

0



0

0

0

JULY/AUG/SEPT

OCT/NOV/DEC

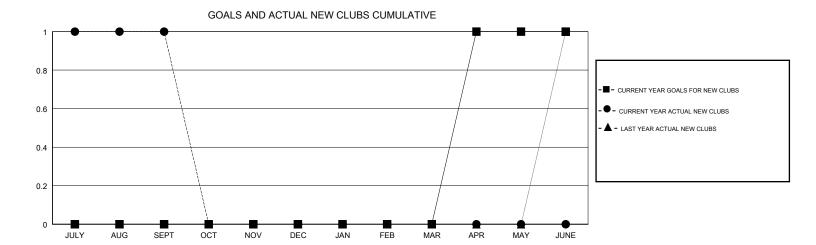
JAN/FEB/MAR

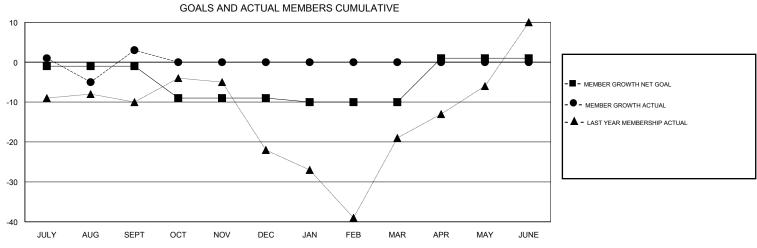
APR/MAY/JUNE

-8

-1

11





DROPPED CLUBS: 1 DROPPED MEMBERS		17 CLUBS OF 56 ADDED 1 OR MORE NEW MEMBERS	GENDER DISTRIBUTION MALE 1,380 (74.11%) FEMALE 482 (25.89%) Women Percentage Fiscal Year Goal: 8%	
DECEASED	8	CLICK HERE FOR CUMULATIVE MEMBERSHIP DATA	TOTAL FAMILY UNIT MEMBERS	328
CLUB CANCELLED	0			166
OTHER	50		FAMILY MEMBERS PAYING HALF DUES	100
TOTAL	58			